


My name is: _____ and this is my Cloverbud Record Book

Welcome to Monroe County 4-H!

Cloverbuds are pre-4-H youth, in kindergarten through second grade, who are interested in taking part in the Monroe County 4-H Youth Program before they can be officially enrolled as a regular 4-H member.

Cloverbuds are proud of their enrollment in 4-H. Just see how they smile!



Name:		
4-H Club:		
Grade in School:	4-H Year:	

This booklet is designed to help you keep track of all the fun things you will do in 4-H this year.

The 4-H Emblem is:


A green four-leaf clover with the letter "H" on each leaf is the emblem. Each "H" stands for a part of the pledge -

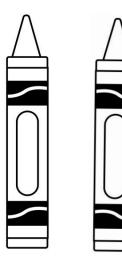
Head,

Heart,

Hands,

Health





The 4-H Colors Are:

Green and white. Green symbolizes nature's most common color. White symbolizes purity.

The 4-H Motto is:

This motto challenges everyone involved in 4-H to do the very best job they can.




The American Flag Pledge:

"I pledge allegiance to the flag of the United States of America, and to the republic for which it stands, one nation under God, indivisible, with liberty and justice for all."

(When repeating the pledge, your right hand should be placed over your heart which is on the left side)





The 4-H Pledge:



I pledge my head to clearer thinking,

(right hand points to forehead)

My heart to greater loyalty, (right hand over heart)





My hands to larger service, and (arms out, slightly bent, palms up)

> My health to better living, (arms at sides)

For my club, my community, my country and my world.



Use this page as an opportunity to meet your 4-H club's officers and leaders! Collect autographs from as many officers and leaders as you can.

My Club Officers



President	
Vice President	
Secretary	
Treasurer	
Reporter	

My Club Leaders My Cloverbud Leaders

Fun Club Activities I did this year:

As a Cloverbud you can explore many different projects by attending our Super Fun Project Days!

4-H PROJECT WORD SEARCH

You can discover new skills through 4-H projects! Look for the 4-H projects listed below.





In the box below, place a photo, draw a picture, cut out a magazine picture/clip art, use stickers, or any way you choose to show the 4-H activity you had fun doing. Use one page for each activity such as Cloverbud Camp, Cloverbud College, your 4-H club meetings, club project meeting and other special 4-H activities. Duplicate page as needed.

Date:
Picture (if applicable)
What did you do?

Cloverbud Activity Record

Check all the activities **YOU** participated in.

Club Activities:

- _____ Club Project Tour
- _____ Committee Member
- _____ Community Service
- _____ Conservation
- _____ Dairy Promotion
- _____ Demonstration
- _____ Health/Safety
- _____ Music at club meetings
- ____ Oral Report
- _____ Picnic/Pot Luck
- _____ Recreation
- _____ Speech Contest
- _____ 4-H Week Activities (display/radio/newspaper)
- _____ Other (list) _____

County Activities:

- _____ Cloverbud Camp
- _____ Cloverbud Super Fun Saturday
- _____ Clover College
- _____ Festival of Arts: music, drama, demonstration, speaking, arts & crafts, photography (circle participation)
- _____ Fair Booth
- _____ Fair Exhibitor
- _____ Foods Revue
- _____ Fur, Fin and Feather Show
- _____ Other (list) _____



Cloverbud Project Record

Name:

This is my _____ year in Cloverbuds.

We had _____ Cloverbud meetings/trips.

I went to _____ of these Cloverbud meetings/trips.

I went to _____ regular 4-H club meetings.

What did you take to the fair?

Parent Comments:

Parent Signature: _____ Date: _____



4-H is about working together for a common goal!

Your goals this year should be to learn the 4-H Pledge, make a friend and complete this record book!